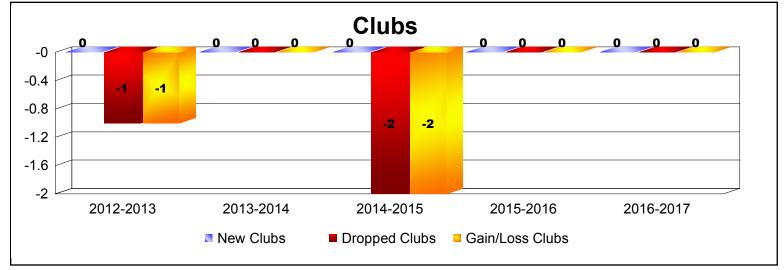
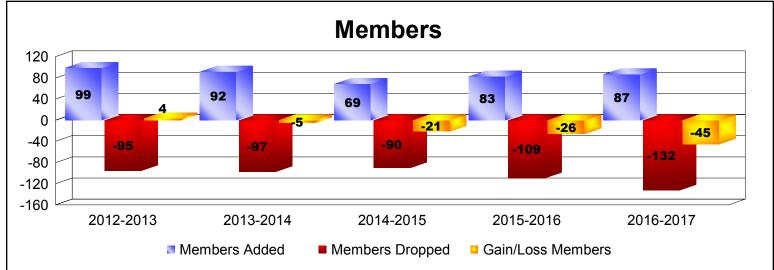
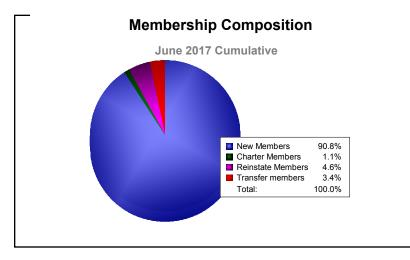
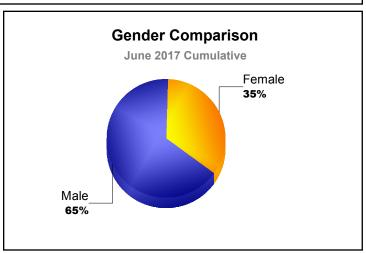
District U 4 As of June 2017 Cumulative

Year	New Clubs	Dropped Clubs	Gain/ Loss Clubs	New Members	Charter Members	Reinstate Members	Transfer Members	Total Member Added	Total Members Dropped	Gain/ Loss Members
2012-2013	0	-1	-1	94	3	0	2	99	-95	4
2013-2014	0	0	0	81	1	8	2	92	-97	-5
2014-2015	0	-2	-2	54	1	6	8	69	-90	-21
2015-2016	0	0	0	74	1	6	2	83	-109	-26
2016-2017	0	0	0	79	1	4	3	87	-132	-45
Average	0	-1	-1	76	1	5	3	86	-105	-19









MBR0065 Page 1 of 1 7/21/2017 12:53:04PM